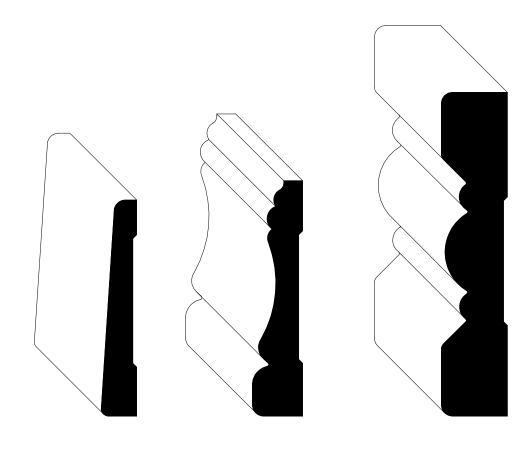


#5010 Jamb 4 9/16" x 3/4"

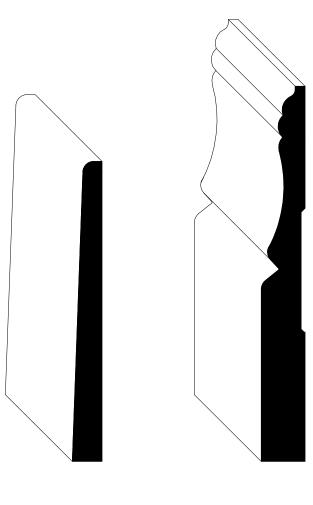
Specifications Subject To Change Without Notice

Spruce Mouldings



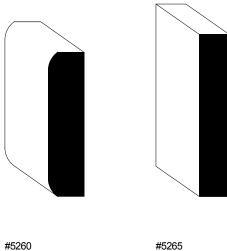
#5100 Bevel Casing 2 1/4" x 3/8" #5120 Colonial Casing 2 7/16" x 1/2" #5110 MacDonald Casing 3 3/8" x 11/16"





5105 Bevel Base 3 1/8" x 5/16" #5220 Colonial Base 7/16" x 4"

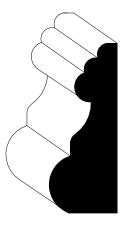




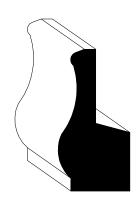
#5260 Burlap 1 1/2" x 3/8" #5265 Lattice 1 5/8" x 5/16"

Specifications Subject To Change Without Notice

Spruce Mouldings



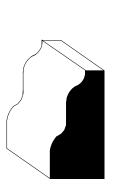
#5270 Chair Rail 1 11/16" x 11/16"



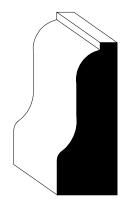
#5290 Ply Cap 1 9/16" x 3/4"



#5320 Base Cap 1 1/2" x 9/16"

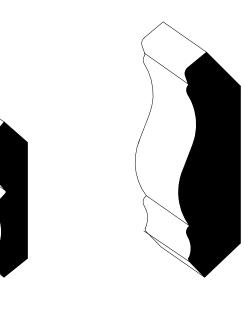


#5311 Bed Mould 1 1/8" x 9/16"



#5312 Bed Mould 1 5/8" x 5/8"

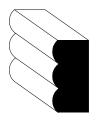


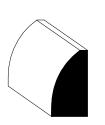



#5301 Crown 1 5/8" x 3/8" #5302 Crown 2 1/4" x 5/8"

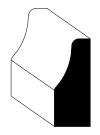
Specifications Subject To Change Without Notice











#5280 Screen 3/4" x 3/8" #5350 Carpet Strip 11/16" x 3/8"

#5360 Outside Corner 3/4" x 3/4"





#5331 Cove 1/2" x 1/2"



#5330 Cove 3/4" x 3/4"



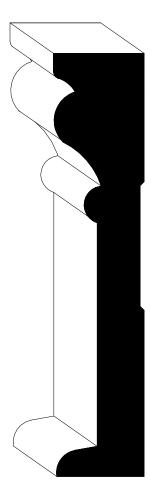
#5341 Quarter Round 1/2" x 1/2"



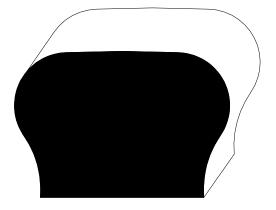
#5340 Quarter Round 3/4" x 3/4"

Specifications Subject To Change Without Notice





#5500 Boston Header 4 7/16" x 1"



#5600 Handrail 2 1/4" x 1 1/2"